

LIVERPOOL COMMUNITY SAFETY AND CRIME PREVENTION PLAN 2023-2027

Community Safety and Crime Prevention Survey 2023

Please complete this survey before 30 March 2023



online listens.liverpool.nsw.gov.au

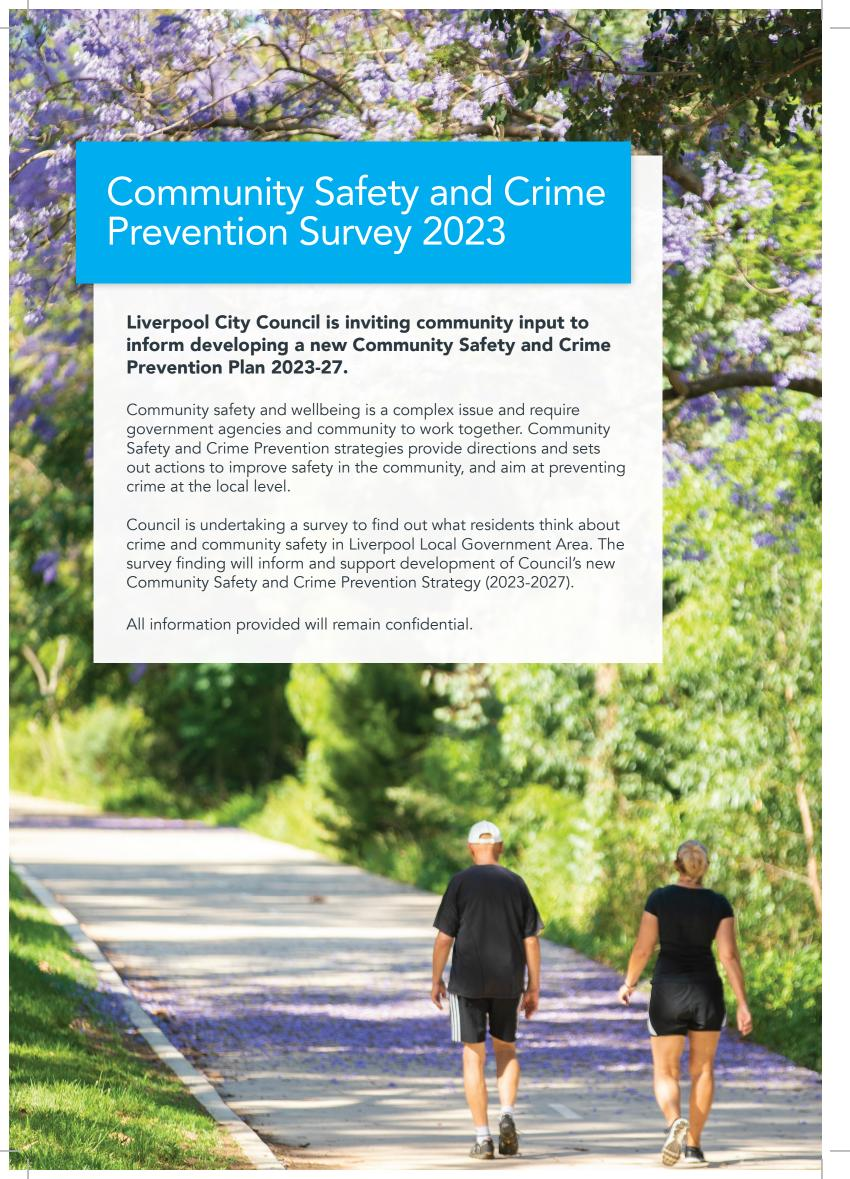
or return it via:



@ email DeathC@liverpool.nsw.gov.au



post using the Reply Paid envelope supplied (no stamp required) before 30 March 2023



ABOUT YOU			
Gender Male Female			
Age group 18-24 25-34 35-44 45-64 65+			
What suburb do you live in?			
How long have you lived in that suburb? years			
What is the main language you speak at home?			
Please note all questions relate to the Liverpool Local Government Area (LGA).			
What is your relationship to the Liverpool LGA? (Required)			
Live Work Study Visit Other			
In general, do you think Liverpool is a safe to live, work and visit?			
Yes No			
If No, why?			
What do you think are the top three community safety issues in the Liverpool LGA or your area of living?			
i iii			
Are there places in the local area that make you feel unsafe?			
Yes No			
If yes, where?			
What do you think Council could do to make those places safer?			

GENERAL SAFETY I feel like a part of my community Strongly agree Agree Neither Agree nor Disagree Disagree Strongly Disagree I am satisfied with the appearance of my neighbourhood Strongly agree Agree Neither Agree nor Disagree Strongly Disagree Disagree I feel safe when I go out in my neighbourhood during the day Strongly agree Agree Neither Agree nor Disagree Disagree Strongly Disagree I feel safe when I go out in my neighbourhood during the night Agree Strongly agree Neither Agree nor Disagree Disagree Strongly Disagree I feel safe when I'm at home during the day Agree Strongly agree Neither Agree nor Disagree Disagree Strongly Disagree I feel safe when I'm at home during the night Strongly agree Agree Neither Agree nor Disagree Disagree Strongly Disagree

GENERAL SAFETY

How concerned are you about the following community safety matters in the Liverpool Local Government Area?

	I am extremely concerned	I am moderately concerned	l am slightly concerned	l am neutral	I am not at all concerned
Graffiti and vandalism (Malicious damage to property)					
People affected by drugs and alcohol					
Intimidation, stalking and harassment					
Domestic and family violence					
Physical assault					
Sexual assault					
Theft (eg, taking another person's property or services					
Stealing from person					
Break and enter (into homes, garages etc)					
Stealing from business					
Scamming and fraud					
Child safety					
Anti-social behaviour					
Road Safety					

SAFETY IN PUBLIC SPACES

I feel safe in public spaces (such as streets and shopping centres) during the day				
Strongly agree Agree Neither Agree nor Disagree Disagree	Strongly Disagree			
I feel safe in and around public transport during the day				
Strongly agree Agree Neither Agree nor Disagree Disagree	Strongly Disagree			
I feel safe attending community events and activities (e.g. community mar	kets) during the day			
Strongly agree Agree Neither Agree nor Disagree Disagree	Strongly Disagree			
I feel safe in Council's community facilities (e.g. libraries and community co	entres) during the day			
Strongly agree Agree Neither Agree nor Disagree Disagree	Strongly Disagree			
I feel safe in an around licensed premises during the day (e.g. pubs and cl	ubs)			
Strongly agree Agree Neither Agree nor Disagree Disagree	Strongly Disagree			



SAFETY IN PUBLIC SPACES

How important do you think the following are for contributing to creating a safer Liverpool?

	Very important	Neutral	Low importance
Lighting at night			
Community facilities and public amenity (e.g. benches and picnic tables)			
Bollards and fences			
Police availability			
Many people in the street			
Knowing my neighbours			
Programmed activities (e.g. activities for young people)			
Community events and activations (e.g. big screen movie nights)			
Public art			
Alcohol free areas			
Free public wi-fi			
Access to information about community safety and crime			
Access to support services and organisations			
Reduced graffiti			


CRIME AND PERCEPTIONS OF CRIME


Over the past 12 area has:	months do you believe that crime in the Liverpool Local Government
Decreased	Stayed about the same Increased
Why/why not?	
Has there been a victim of crime	nny time in the past 12 months that you have felt at direct risk of becoming?
Yes	No
Please explain yo	ur answer:
Have you person 12 months?	ally been a victim of a crime in the Liverpool local area in the past
Yes	No
If yes, what happe	ened? (optional)
If you answered	'Yes', did you report this crime to the Police?
Yes	No
If you did not rep	ort the crime, please explain why:

REPORTING CRIME

For each of the following statements, rank your level of agreement:

I know how to report a crime		
Strongly agree Agree Neither Agree nor Disagree	Disagree	Strongly Disagree
I know how to access information about crime and safety i	in my local area	
Strongly agree Agree Neither Agree nor Disagree	Disagree	Strongly Disagree
I know how to report an issue to Council (e.g. graffiti, aba	ndoned item in	public place)
Strongly agree Agree Neither Agree nor Disagree	Disagree	Strongly Disagree
Do you have any other suggestions for how Council can im Liverpool LGA?	iprove communi	ty sarety in the







For further information



Customer Service Centre Ground Floor, 33 Moore Street, Liverpool, NSW 2170 Open Monday - Friday, 8.30am - 4.30pm



Calling from interstate: (02) 8711 7000
National Relay Service (NRS): 133 677
(for hearing and speech impaired customers)







